

#### Steps to Net Zero Webinar 2 - Travel

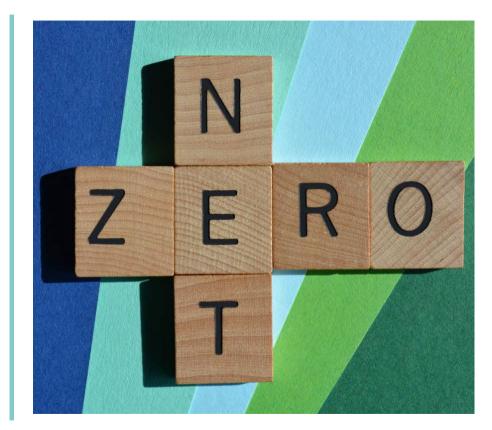


**Growing Climate Confidence** 

# Welcome to Steps to Net Zero



Adam Bastock Founder of Small99 ⊠ Adam@small99.co.uk







## A 5-part webinar series for Scotland's Third Sector

Engagement (watch online)
 Travel (today!)
 Waste and Reuse (23rd Jan)
 Energy and Buildings (20th Feb)
 Buying and Selling (19th March)





## Housekeeping!

- Closed captions are enabled should you wish to use them.
- Submit questions via the Q+A facility and upvote those you most want to be answered in the time available at the end.
- A copy of the slides and answers to any questions we don't get to during the session will be emailed out in the next few days.
- Please use the chat function sparingly and respectfully!



## Agenda

Today is all about reducing the environmental impact of travel

- 10 Mins Intro from Adam
- 10 Mins Tips from Valentin
   Jeanjean from Cycling Scotland
- 10 Mins Jo Seagrave from CEIS experience of using Bike for Good's e-bike service
- 15 Mins Q+A and next steps






### Mentimeter

https://www.menti.com/alk6ppjxhsty





# Commuting



#### **Scope 3 Transport: Commuting**



#### Key info for commuting data:

- **Distance**: Miles travelled (8 miles per day average)
- Frequency: How many days a week
- Method: Vehicle

You'll likely need an internal travel survey to do.

Important to include an aspirational one - how do people *want* to get to work?



#### **Scope 3: commuting**

Step 1: Find Sam's commute distance from home

Step 2: Find how many days a week they are in

**Step 3:** Find the vehicle they use

10 miles a day return (5 one way)

3 days a week

**Nissan Leaf** 

Step 4: Find the conversion factor from UK Gov Figures 0.08kg per mile - Nissan Leaf



## Why does the Nissan Leaf have emissions?

- All vehicles have emissions factors
- Government figures look at "Well to Tank" figures, not tailpipe
- Fossil fuels need extracting, refining and transporting
- Electricity often generated from gas
- If you have solar power your emissions could be 0

*40% of all emissions from shipping are from transporting fossil fuels*"

Growing Climate Confidence

## **Calculating emissions**

10 miles x 3 days a week = 30 miles a week Working 48 weeks a year = **1,440 miles a year 1,440 x 0.08kg per mile = 113kg** 1 Employee 1 Electric vehicle **113kg** a year



Photo by CHUTTERSNAP on Unsplash



### Petrol: 276g

#### 1,440 miles x 0.276kg per mile = 314kg CO2e

314kg CO2e about the same emissions as from £550 of Electricity

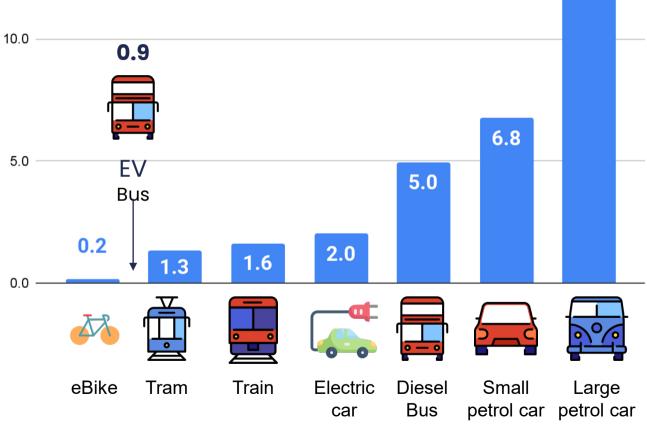


Photo by Erik Mclean on Unsplash



#### tCO2e per year

- 20 employees
- 3 days a week
- 5 miles one way



12.8




#### 5 modes of transport

#### with 200 people each

The vehicles are occupied with a typical number of passengers:

- 1.5 people in 133 cars
  20 people in 10 busses
  40 people in 5 trams
  200 bikes
- 200 bikes
- 200 pedestrians

# Electric vehicles still take up space! 2:13:13:13:13



# What's the Industry doing?



#### **The Scorecard**



- Gives you personalised recommendations
- Gives us insights into the industry and barriers
- 270 completions since launch in March

#### Take our scorecard



Reducing the emissions of your organisation is an important part of the journey towards a more sustainable future. Use our simple scorecard and template environmental policy to show what you have done already, and what you plan to do next.

#### **Net Zero Scorecard**

Our simple scorecard asks a series of questions about what your organisation is already doing across categories responsible for the highest emissions

- Buildings and Energy
- Travel
- Buying and selling
- Waste
- Engagement

It only takes a few minutes to fill in. Based on your answers we will provide an over all Net Zero score, and a send a series of emails with recommended actions for you in each category.



#### Thank you for taking the scorecard Growing Climate Confidence

Your Full report that before enhances to be if you would like further parlances and support, don't forept to check the <u>Classic Confident</u> middle. Get same ideas on where you can shart endering before. Our effere next few woods, will be stading you tailood tips based on your answers to help you get started.





#### **Geographic Breakdown**

- Glasgow, Edinburgh, South Lanarkshire about 50% of total respondents
- Long way to go!

City of Edinburgh	19%
Glasgow City	19%
South Lanarkshire	13%
The Highlands	5%
Aberdeenshire	4%
Stirling	4%
East Renfrewshire	3%
Outwith Scotland	3%
West Lothian	3%
Other	27%

Growing Climate Confidence

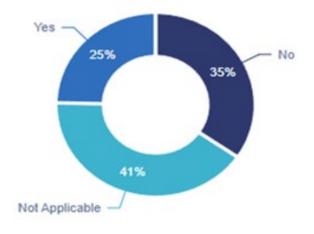


#### **Flights to London**

Do you have a no-fly organisational travel policy for domestic trips?

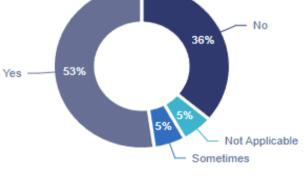
One Glasgow to London Flight = 360kg

Highlands and Islands?





Do staff and volunteers mostly commute to work by car?

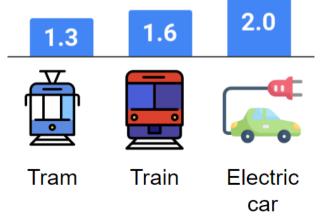


Growing Climate Confidence

iust ente

#### **Cars Win**

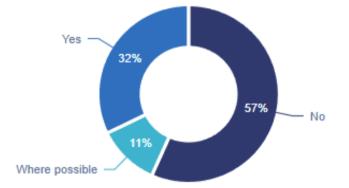
- Location of activity a big challenge here
- 36% No is a surprise
- 53% yes is an issue even EVs are higher carbon to public transport



#### Use Your Influence!

Have you campaigned to improve public transport and walking, wheeling and cycling to your spaces?

- Public transport may not exist
- Are you supporting the campaign for it?
- Get Glasgow Moving
- Be the change!

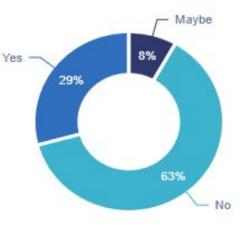




#### **Cycle to Work Scheme**

Do you offer a Cycle2Work Scheme?

More on this next from Valentin! 8% Maybe - uncertainty even if it does exist 63% is shocking

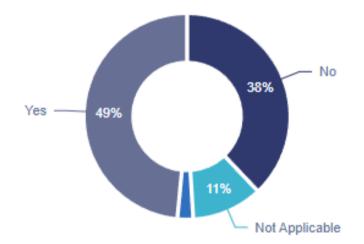




#### **Bike storage**

#### Do you offer secure onsite bike storage?

- Half of the industry has secure bike storage, but 63% don't have a cycle scheme!
- 49% is great BUT:
  - How many of you have Car storage?





### **EV Charging**

#### Do you offer EV charging at your premises?

Not Applicable

- Grants available!
- EV Charging part of that system change
- Don't forget bike storage too



# just enterprise

## Active travel

#### Growing Climate Confidence

Cycling Scotland



Valentin Jeanjean Cycling Scotland

# just enterprise

#### Growing Climate Confidence





Jo Seagrave CEIS Group

# just enterprise

#### Growing Climate Confidence

#### **Next Steps!**

## **1** Measure your footprint

#### http://climateconfident.scot/scorecard

# Thank you for taking the scorecard **Growing Climate Confidence**

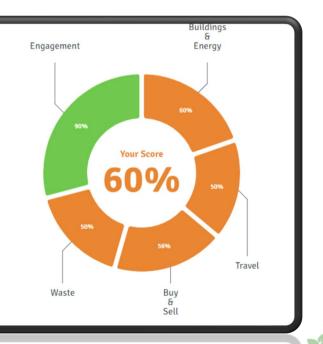
Your full report has been emailed to beth.murphy1@gmail.com. Change email address

If you would like further guidance and support, don't forget to check the <u>Climate Confident</u> website.

Get some ideas on where you can start reducing below.

Over the next few weeks, we'll be sending you tailored tips based on your answers to help you get started.





Growing Climate Confidence



## 2 Submit a story to SCVO!

To encourage staff to participate in active travel we have hired two electric bikes from local social enterprise, Bike for Good via their Switch Up subscription service. Staff can book the bikes via our booking system to travel to client meetings. This is a pilot project we're running for a couple of months in the hope it will motivate staff to look at more active ways to travel for business and personally. Jo Seagrave, CEIS

At Scouts Scotland we are taking actions to make our Outdoor Activity Centres greener, and also bring young people along on that journey with us. We've recently installed food composters on all of our sites, so that the organic material leftover when groups eat with us can be turned into zero-mileage compost. Lisa, Scouts Scotland

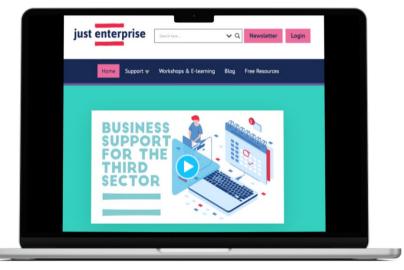


## **3** Get support from Just Enterprise

Funded by The Scottish Government, Just Enterprise is the go-to source of support for social enterprises and enterprising Third Sector organisations.

Register now to access:

- Start-up advice
- One-to-one business support
- Leadership programmes
- Workshops
- E-learning







# Join us for Webinar 3: Waste and Reuse

23<sup>rd</sup> January 2024

just enterprise

**Growing Climate Confidence** 

